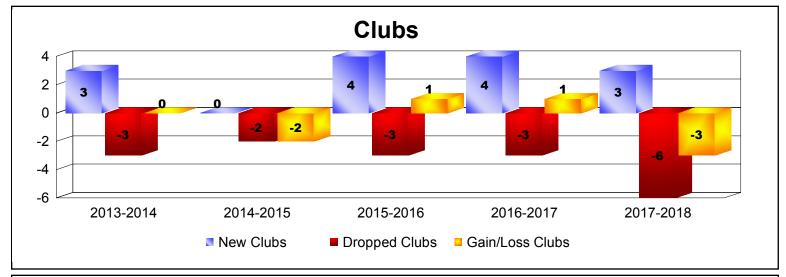
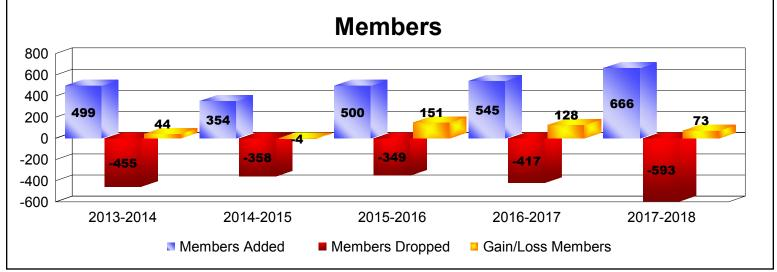
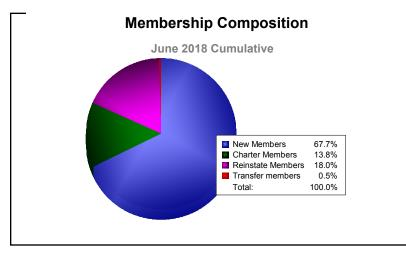
District 317 B

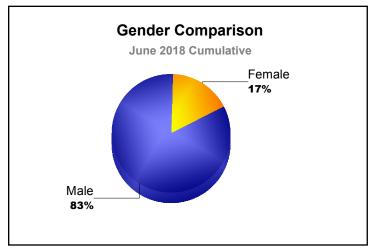
As of June 2018 Cumulative

Year	New Clubs	Dropped Clubs	Gain/ Loss Clubs	New Members	Charter Members	Reinstate Members	Transfer Members	Total Member Added	Total Members Dropped	Gain/ Loss Members
2013-2014	3	-3	0	282	150	64	3	499	-455	44
2014-2015	0	-2	-2	297	15	39	3	354	-358	-4
2015-2016	4	-3	1	323	159	13	5	500	-349	151
2016-2017	4	-3	1	381	102	52	10	545	-417	128
2017-2018	3	-6	-3	451	92	120	3	666	-593	73
Average	3	-3	-1	347	104	58	5	513	-434	78









MBR0065 Page 1 of 1 8/27/2018 9:24:52AM